1 A202 12" CLAY 15'± ALLEY S 53'41'38" E WEST LOT 1 GARAGE 1 RESIDENCE 1 GARAGE 2 RESIDENCE 2 LOT 2 15 LOT 3 A201 2 A201 RESIDENCE 3 GARAGE 3 A201 **GARAGE 4** T RESIDENCE 4 LOT 4 **GARAGE 4** RESIDENCE 5 LOT 5 PROPERTY DELINEATION **RESIDENCES** A100 A100 3/32" = 1'-0" 3/32" = 1'-0"

RESIDENCE AREA SUMMARY

RESIDENCE 1 1ST LEVEL 2ND LEVEL 984 SF 984 SF 894 SF 3RD LEVEL MAIN TOTAL GARAGE 2862 SF 448 SF STUDIO 448 SF **ACCESSORY TOTAL** 896 SF **RESIDENCE 1 TOTAL** 3758 SF

RESIDENCE 2 1ST LEVEL 2ND LEVEL 3RD LEVEL

984 SF 984 SF 894 SF **MAIN TOTAL** 2862 SF GARAGE 448 SF STUDIO 448 SF 896 SF 3758 SF **ACCESSORY TOTAL RESIDENCE 2 TOTAL**

RESIDENCE 3 984 SF 984 SF 894 SF **2862 SF** 1ST LEVEL 2ND LEVEL 3RD LEVEL MAIN TOTAL GARAGE 448 SF STUDIO 448 SF 896 SF 3758 SF **ACCESSORY TOTAL RESIDENCE 3 TOTAL**

RESIDENCE 4 1ST LEVEL

984 SF 984 SF 894 SF **2862 SF** 2ND LEVEL 3RD LEVEL **MAIN TOTAL** GARAGE 448 SF STUDIO 448 SF **ACCESSORY TOTAL** 896 SF 3758 SF RESIDENCE 4 TOTAL

RESIDENCE 5 1ST LEVEL

984 SF 984 SF 894 SF **2862 SF** 448 SF 2ND LEVEL 3RD LEVEL MAIN TOTAL GARAGE STUDIO ACCESSORY TOTAL 896 SF **RESIDENCE 5 TOTAL**

3758 SF NOT FOR CONSTRUCTION

SITE SUMMARY

SITE AREA 13,620 SF TOTAL BUILDING AREA SITE COVERAGE 7625 SF 55.9% PARCEL 1 AREA 2914 SF

RESIDENCE 1 AREA SITE COVERAGE 1525 SF 52.3% 2380 SF 1525 SF 64.1% PARCEL 2 AREA RESIDENCE 2 AREA SITE COVERATE

PARCEL 3 AREA 2318 SF RESIDENCE 3 AREA 1525 SF SITE COVERAGE 65.8% 2255 SF 1525 SF PARCEL 4 AREA RESIDENCE 4 AREA

67.6%

3752 SF

1525 SF 40.6%

SITE COVERAGE PARCEL 5 AREA RESIDENCE 5 AREA SITE COVERAGE

ARCHITECT

ADO' Architecture Design Office
728 E Main Street
Richmond, Virginia 23219
804 343 1212

RESPONSE TO SUP

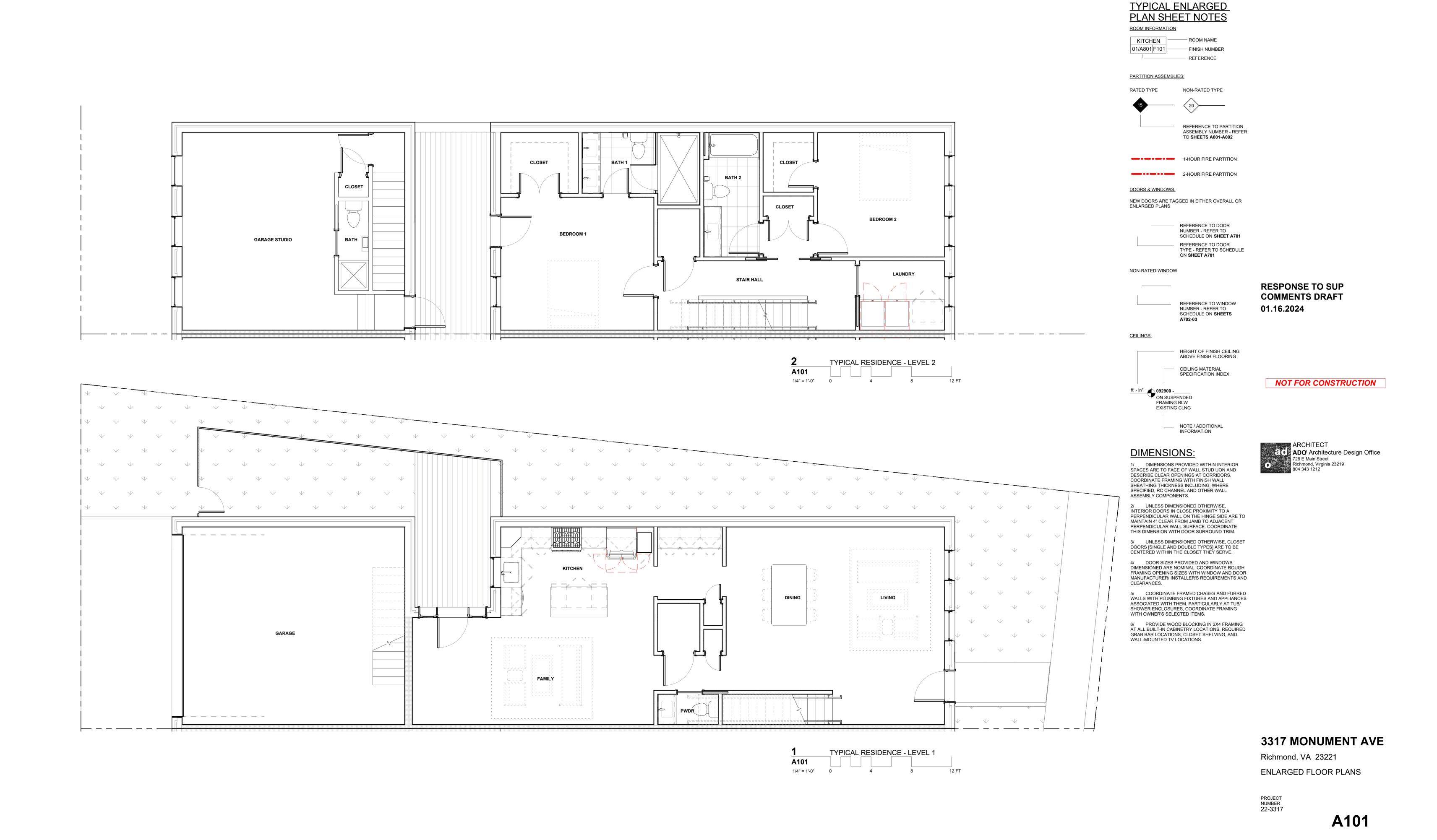
COMMENTS DRAFT

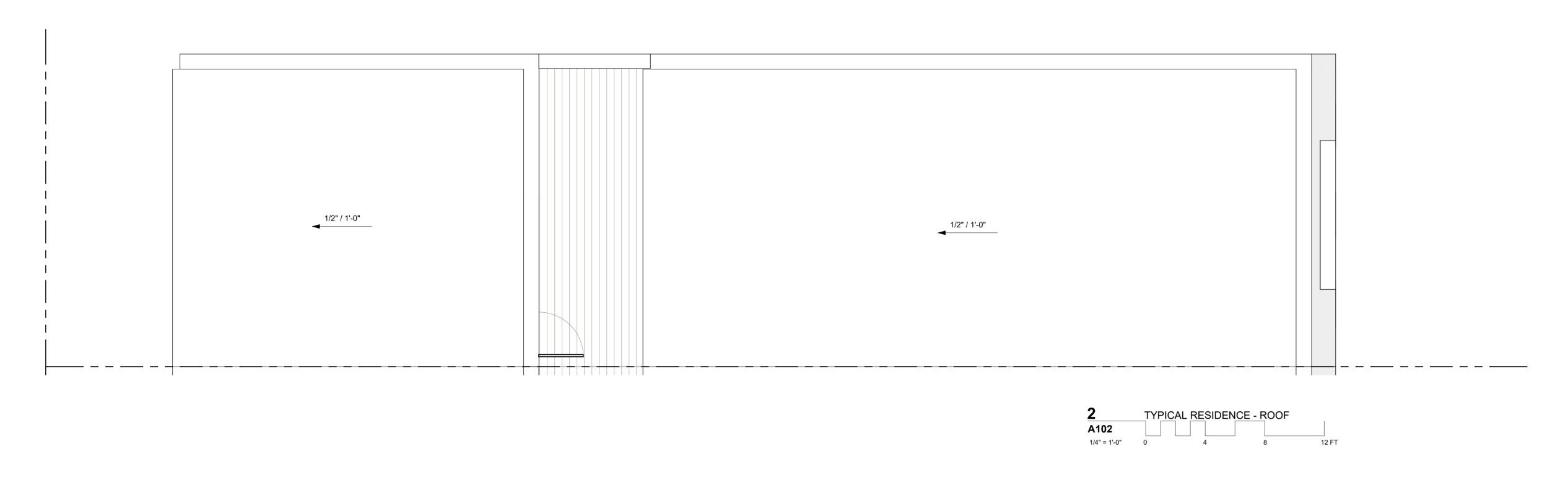
01.16.2024

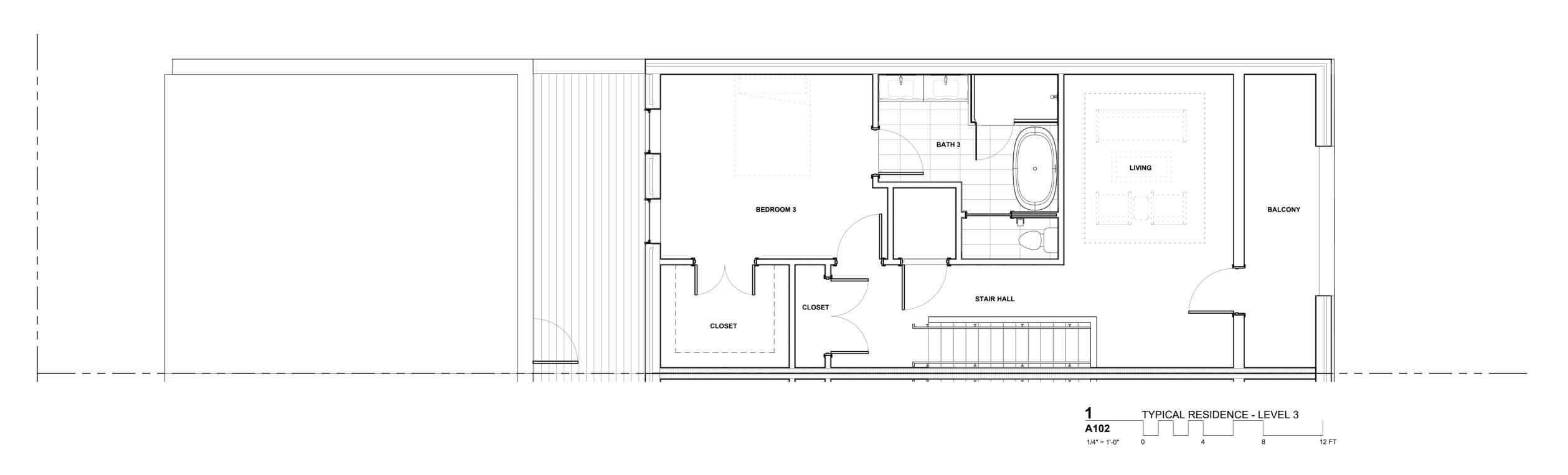
3317 MONUMENT AVE

Richmond, VA 23221 SITE CONFIGURATION

PROJECT NUMBER 22-3317







TYPICAL ENLARGED PLAN SHEET NOTES **ROOM INFORMATION** - ROOM NAME KITCHEN 01/A801 F101 — FINISH NUMBER - REFERENCE PARTITION ASSEMBLIES: NON-RATED TYPE REFERENCE TO PARTITION ASSEMBLY NUMBER - REFER TO SHEETS A001-A002 ---- 1-HOUR FIRE PARTITION 2-HOUR FIRE PARTITION **DOORS & WINDOWS:** NEW DOORS ARE TAGGED IN EITHER OVERALL OR ENLARGED PLANS REFERENCE TO DOOR NUMBER - REFER TO SCHEDULE ON SHEET A701 REFERENCE TO DOOR TYPE - REFER TO SCHEDULE ON SHEET A701 NON-RATED WINDOW **RESPONSE TO SUP COMMENTS DRAFT** REFERENCE TO WINDOW NUMBER - REFER TO SCHEDULE ON **SHEETS** 01.16.2024 A702-03 CEILINGS: - HEIGHT OF FINISH CEILING ABOVE FINISH FLOORING CEILING MATERIAL SPECIFICATION INDEX NOT FOR CONSTRUCTION 092900 -____ON SUSPENDED FRAMING BLW EXISTING CLNG NOTE / ADDITIONAL INFORMATION ARCHITECT ADO' Architecture Design Office 728 E Main Street Richmond, Virginia 23219 804 343 1212 **DIMENSIONS:** 1/ DIMENSIONS PROVIDED WITHIN INTERIOR SPACES ARE TO FACE OF WALL STUD UON AND DESCRIBE CLEAR OPENINGS AT CORRIDORS. COORDINATE FRAMING WITH FINISH WALL SHEATHING THICKNESS INCLUDING, WHERE SPECIFIED, RC CHANNEL AND OTHER WALL ASSEMBLY COMPONENTS. 2/ UNLESS DIMENSIONED OTHERWISE, INTERIOR DOORS IN CLOSE PROXIMITY TO A PERPENDICULAR WALL ON THE HINGE SIDE ARE TO MAINTAIN 4" CLEAR FROM JAMB TO ADJACENT PERPENDICULAR WALL SURFACE. COORDINATE THIS DIMENSION WITH DOOR SURROUND TRIM. 3/ UNLESS DIMENSIONED OTHERWISE, CLOSET DOORS [SINGLE AND DOUBLE TYPES] ARE TO BE CENTERED WITHIN THE CLOSET THEY SERVE.

4/ DOOR SIZES PROVIDED AND WINDOWS DIMENSIONED ARE NOMINAL. COORDINATE ROUGH FRAMING OPENING SIZES WITH WINDOW AND DOOR MANUFACTURER/ INSTALLER'S REQUIREMENTS AND

5/ COORDINATE FRAMED CHASES AND FURRED WALLS WITH PLUMBING FIXTURES AND APPLIANCES ASSOCIATED WITH THEM. PARTICULARLY AT TUB/SHOWER ENCLOSURES, COORDINATE FRAMING

6/ PROVIDE WOOD BLOCKING IN 2X4 FRAMING AT ALL BUILT-IN CABINETRY LOCATIONS, REQUIRED GRAB BAR LOCATIONS, CLOSET SHELVING, AND WALL-MOUNTED TV LOCATIONS.

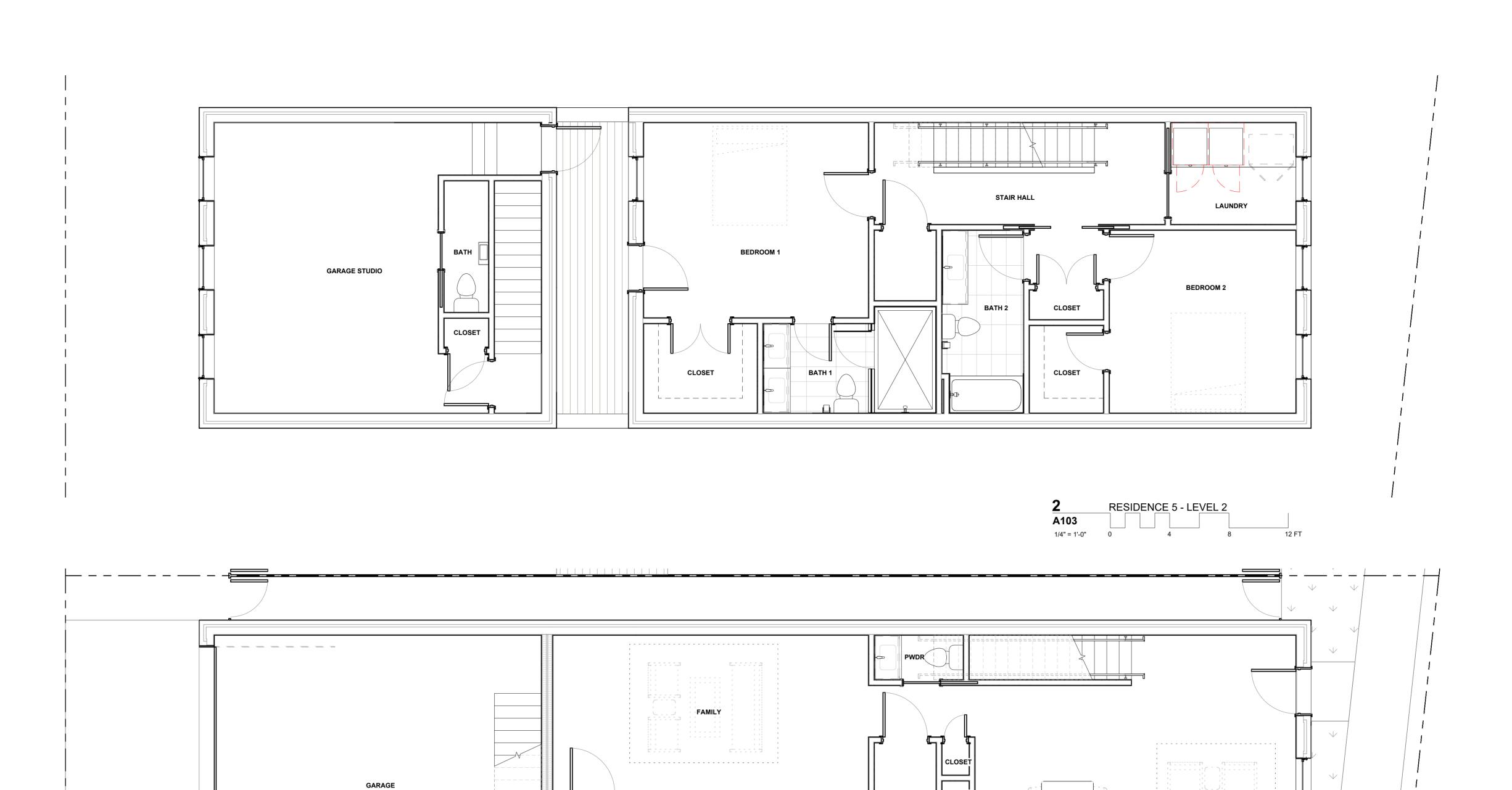
WITH OWNER'S SELECTED ITEMS.

CLEARANCES.

3317 MONUMENT AVE

Richmond, VA 23221
ENLARGED FLOOR & ROOF PLANS

PROJECT NUMBER 22-3317



NOT FOR CONSTRUCTION

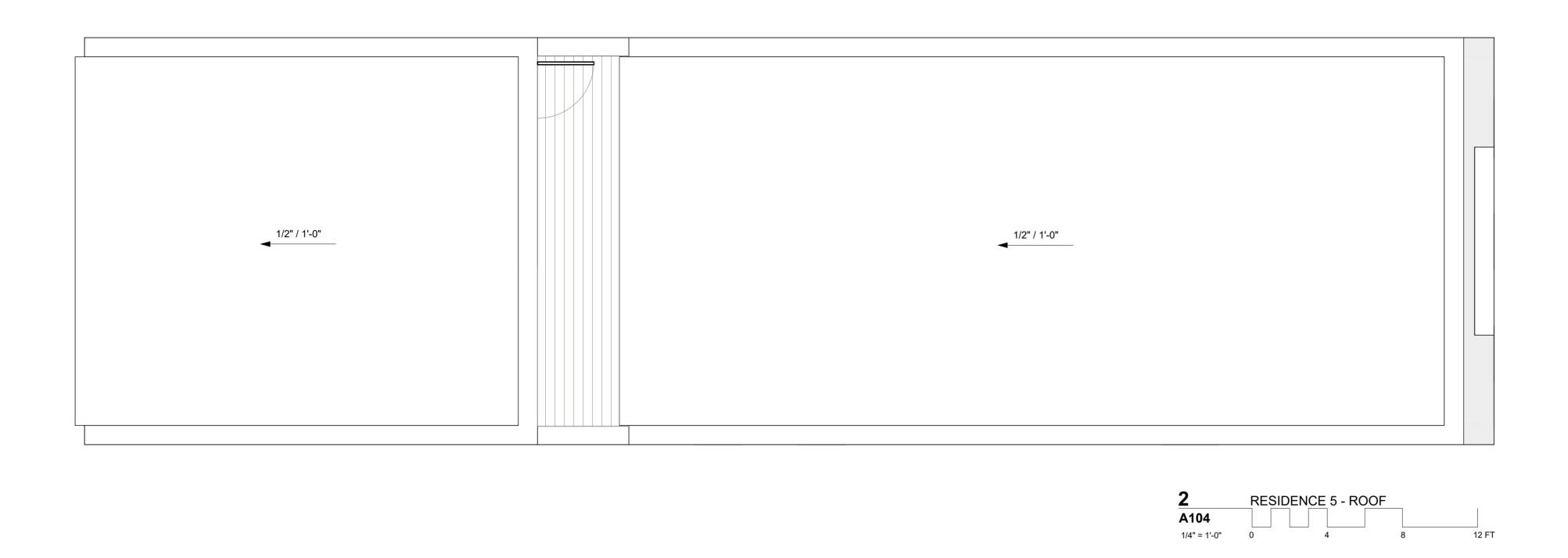


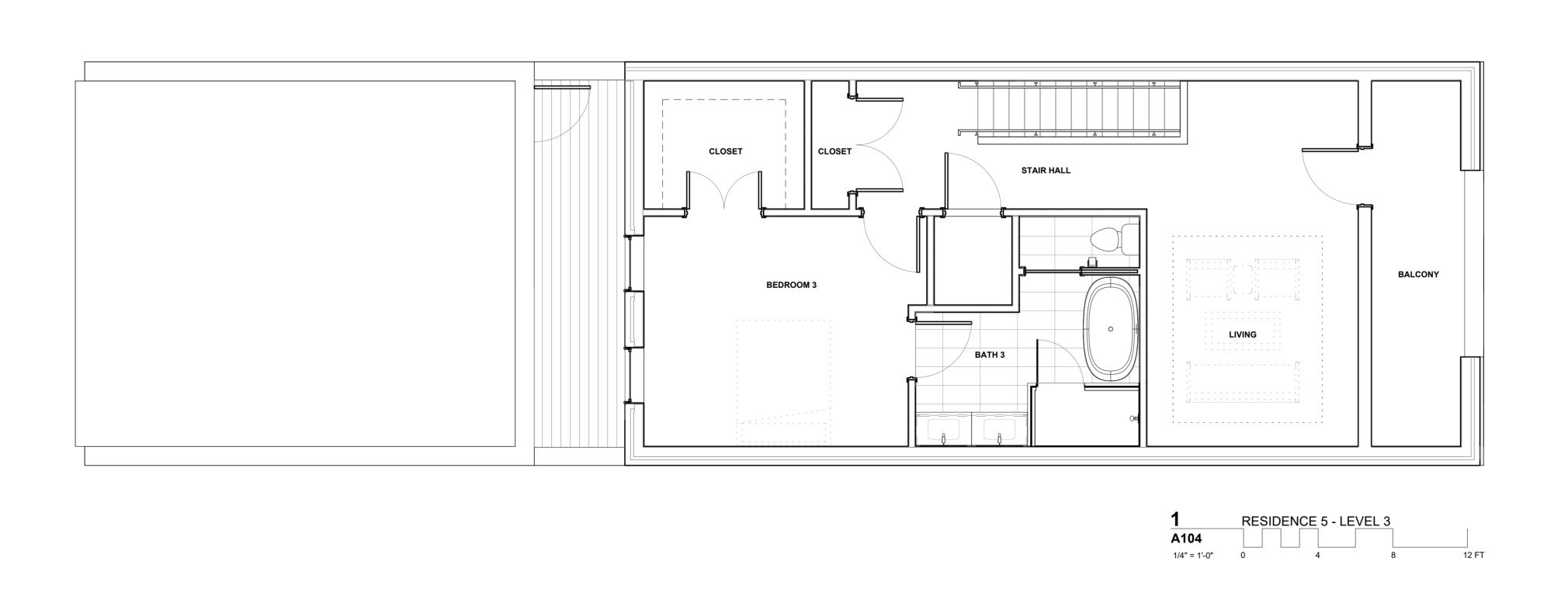
3317 MONUMENT AVE

Richmond, VA 23221 ENLARGED FLOOR PLANS

PROJECT NUMBER 22-3317

RESIDENCE 5 - LEVEL 1





NOT FOR CONSTRUCTION



3317 MONUMENT AVE

Richmond, VA 23221
ENLARGED FLOOR & ROOF
PLANS

PROJECT NUMBER 22-3317







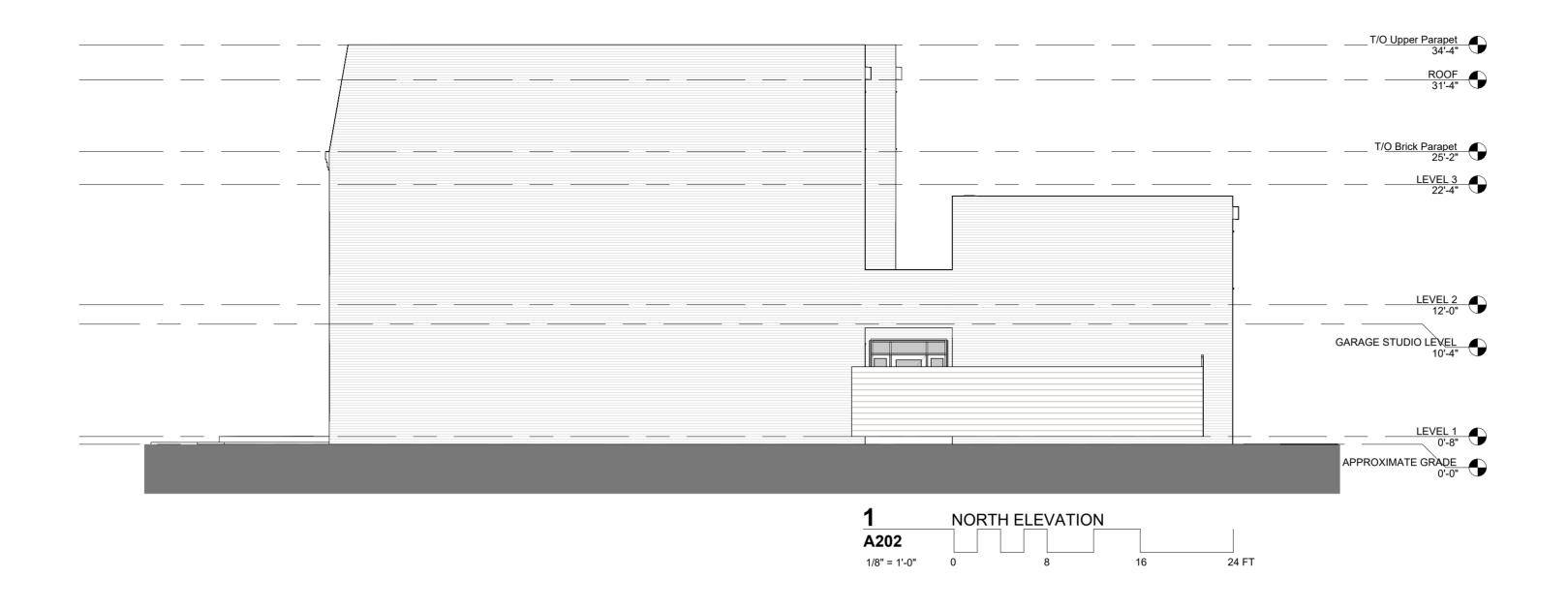
NOT FOR CONSTRUCTION

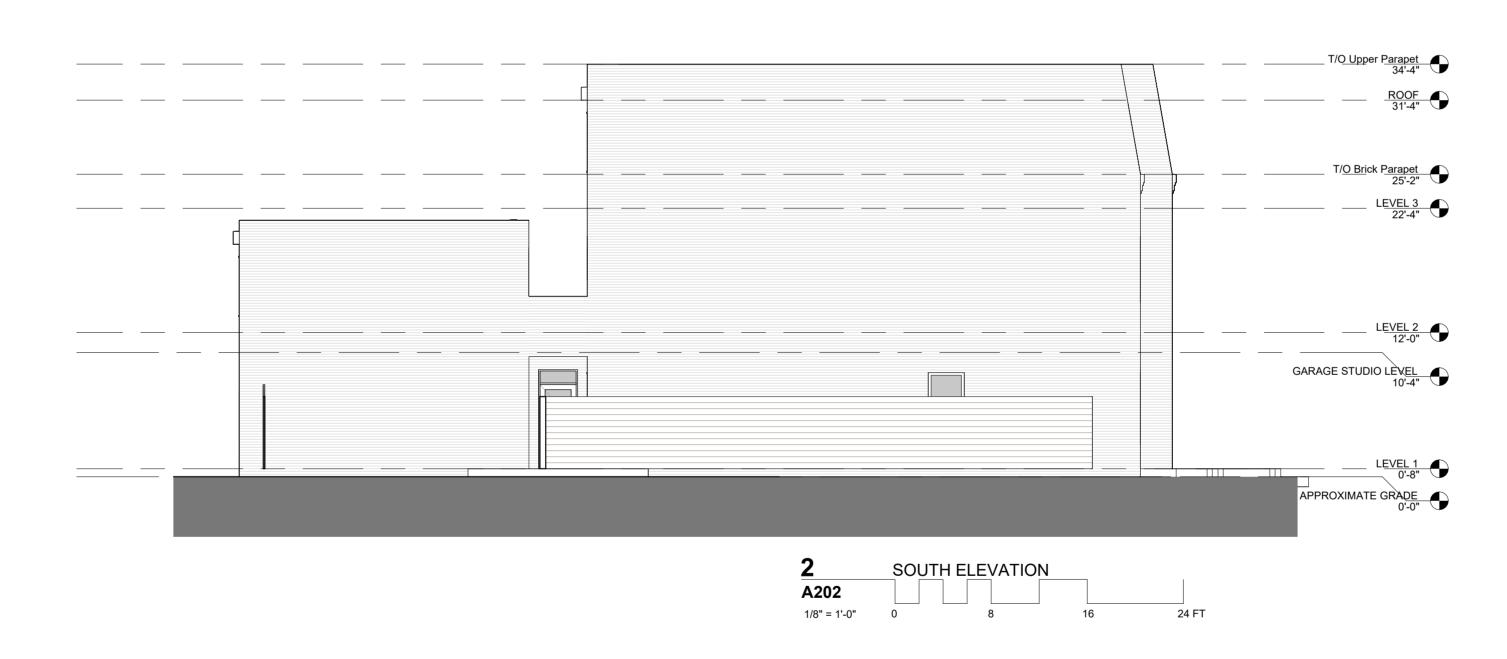


3317 MONUMENT AVE

Richmond, VA 23221
EXTERIOR ELEVATIONS

PROJECT NUMBER 22-3317





NOT FOR CONSTRUCTION



3317 MONUMENT AVE

Richmond, VA 23221

EXTERIOR ELEVATIONS Copy 1

PROJECT NUMBER 22-3317